

ROITHNER LASERTECHNIK GIRDH

TEL. +43 | 586 52 43 -0, FAX. -44 OFFICE@ROITHNER-LASER.COM



v 2.0 24.06.2013

UVTOP270

- Deep Ultraviolet Light Emission Source
- 275 nm, 480-800 μW
- TO metal can with SiO₂ glass lens
- → Water Sterilization, DNA Sequencing



Description

UVTOP270 is a series of AIGaN based deep UV-LEDs with a typical peak wavelength of 275nm and optical output power of 480-800 µW. It comes in hermetically sealed TO39 or TO18 metal can package with ball lens, hemispherical lens, or flat glass window configuration. UVTOP270 is widely used for forensic analysis, disinfection, water sterilization, protein analysis, DNA sequencing and drug discovery.

Maximum Ratings (T_{CASE} = 25°C)

Parameter	Symbol	Values		Unit
Faranietei		Min.	Max.	Offic
Power Dissipation, DC	P_D		180	mW
Forward Current, DC	I _F		30	mA
Pulsed Current (1% duty cycle, 1kHz)	I _{FP}		200	mA
Reverse Voltage	U_R	-6		V
Operating Temperature	T_{opr}	-30	+55	°C
Storage Temperature	T_{stg}	-30	+100	°C
Soldering Temperature (max. 5s)	T_{sol}		+190	°C

General Characteristics (T_{CASE} = 25°C, I_F = 20mA)

Dovemeter	Symbol	Values			Unit
Parameter		Min.*	Тур.*	Max.*	Unit
Peak Wavelength	λ_{P}	270	275	280	nm
Half Width (FWHM)	$\Delta \lambda$		12	15	nm
Forward Voltage	U_F		6.2	7.5	V

^{*}wavelength measurement tolerance: ± 2 nm, forward voltage measurement tolerance: ± 2 %

Electro-Optical Characteristics (T_{CASE} = 25°C, I_E = 20mA)

Part Number	Package	Window	Optical Power Ρ _{ουτ} (μW)		View. Angle 2Θ _{1/2} (°)
			Min.*	Тур.*	Тур.
UVTOP270-FW-TO39	TO-39	Flat Window	480	800	120
UVTOP270-TFW-TO39		Flat Window	180	300	120
UVTOP270-TFWR-TO39		Flat Window	240	400	120
UVTOP270-HL-TO39		Hemisph. Lens	360	600	7
UVTOP270-BL-TO39		Ball Lens	360	600	7
UVTOP270-FW-TO18	TO-18	Flat Window	300	500	120
UVTOP270-BL-TO18		Ball Lens	300	500	10

^{*}output power measurement tolerance: ± 10 %

Open Can version (TO18 or TO39, no cap, no window) available on request

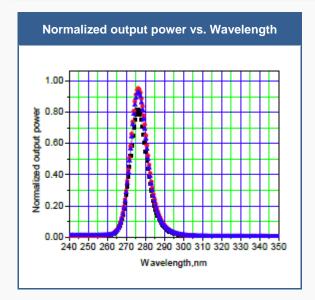


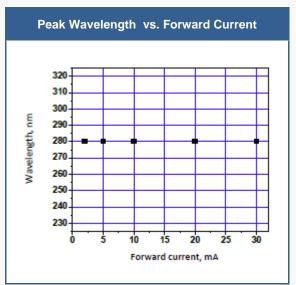
ROITHNER LASERTECHNIK GmbH

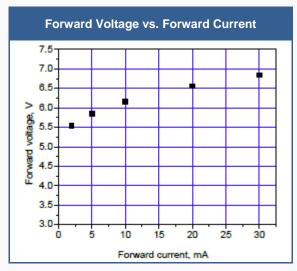
WIEDNER HAUPTSTRASSE 76 IO40 VIENNA AUSTRIA TEL. +43 I 586 52 43 -0, FAX. -44 OFFICE@ROITHNER-LASER.COM

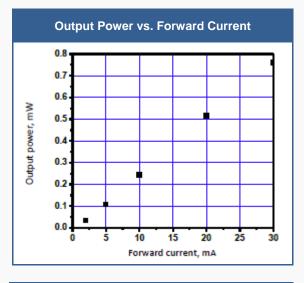


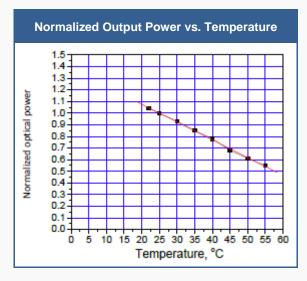
Performance Characteristics

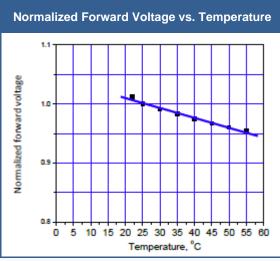












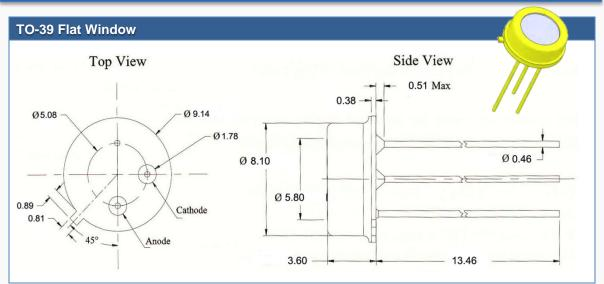


ROITHNER LASERTECHNIK GmbH

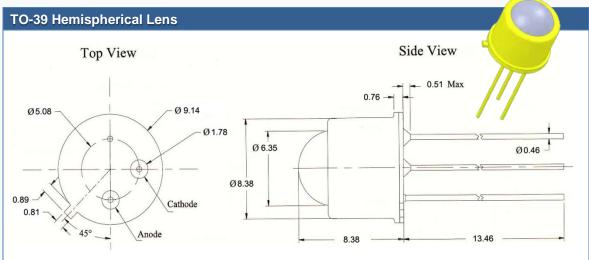
WIEDNER HAUPTSTRASSE 76 IO40 VIENNA AUSTRIA TEL. +43 I 586 52 43 -0, FAX. -44 OFFICE@ROITHNER-LASER.COM



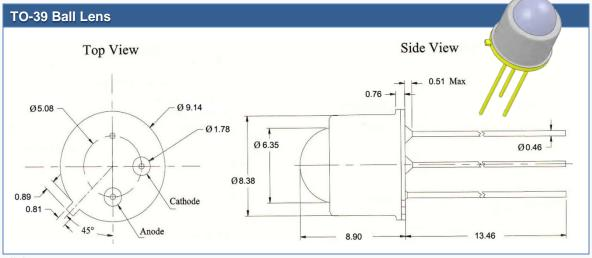
Outline Dimensions



All dimensions in mm



All dimensions in mm



All dimensions in mm

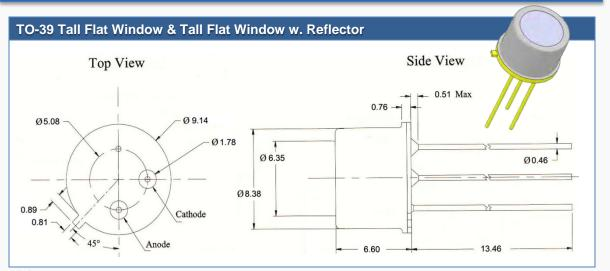


ROITHNER LASERTECHNIK GMBH

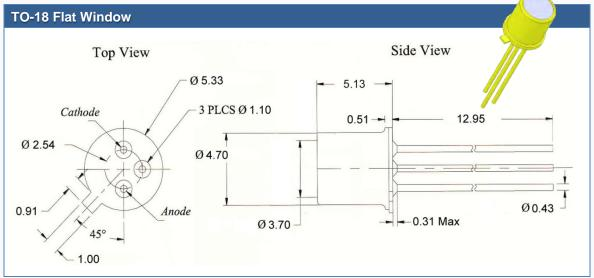
WIEDNER HAUPTSTRASSE 76 IO40 VIENNA AUSTRIA TEL. +43 I 586 52 43 -0, FAX. -44 OFFICE@ROITHNER-LASER.COM



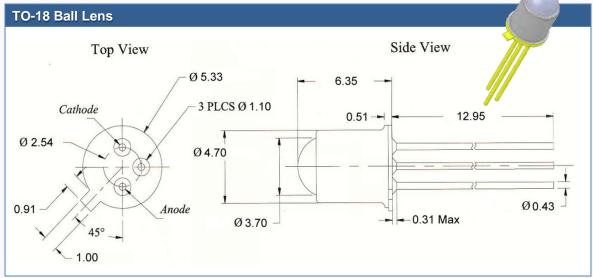
Outline Dimensions



All dimensions in mm







All dimensions in mm



ROITHNER LASERTECHNIK GmbH

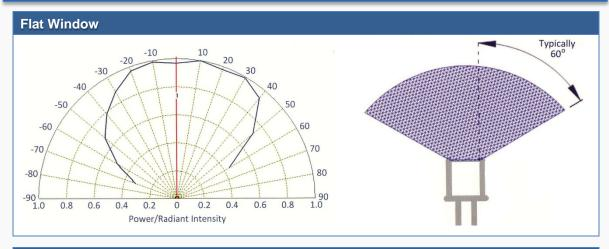
WIEDNER HAUPTSTRASSE 76 IO40 VIENNA AUSTRIJ TEL. +43 I 586 52 43 -0, FAX. -44 OFFICE@ROITHNER-LASER.COM

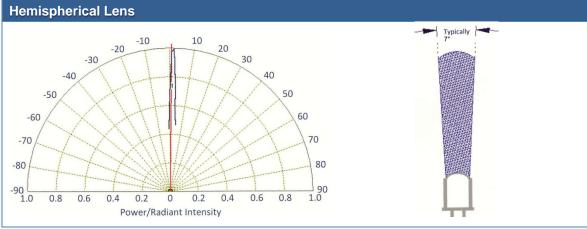


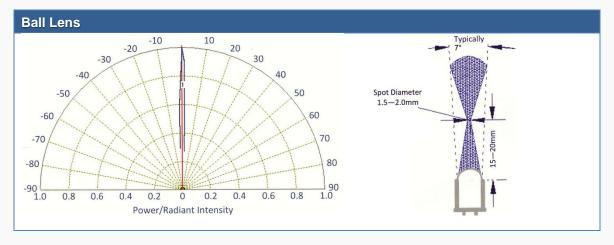
Device Materials

Part	Material		
Header	Fe-Ni alloy, plated Ni-Au		
Leads	Fe-Ni alloy, plated Ni-Au		
Lens	SiO ₂		
Bonding Wires	Au		

Emission Characteristics







Precautions

Soldering:

- Do avoid overheating of the LED
- Do avoid electrostatic discharge (ESD)
- · Do avoid mechanical stress, shock, and vibration
- Do only use non-corrosive flux.
- Do only solder the leads. Soldering of header or cap will damage the LED
- Do only cut the leads at room temperature with an ESD protected tool
- Do not solder closer than 3 mm from base of the header
- Do form leads prior to soldering
- Do not impose mechanical stress on the header when forming the leads
- Do not apply current to the LED until it has cooled down to room temperature after soldering

Recommended soldering conditions:

dip solderinç	3	hand soldering		
pre-heat time	max 30 s	soldering time	max 5 s	
dipping time	max 5 s			
solder bath temperature	max 190 °C	solder temperature	max 190 °C	

Above table specifies the maximum allowed duration and temperature during soldering. It is strongly advised to perform soldering at the shortest time and lowest temperature possible.

Cleaning:

Cleaning with isopropyl alcohol, propanol, or ethyl alcohol is recommended

DO NOT USE acetone, chloroseen, trichloroethylene, or MKS

DO NOT USE ultrasonic cleaners

Static Electricity:

UVTOP are sensitive to electrostatic discharge (ESD). Precautions against ESD must be taken when handling or operating these LEDs. Surge voltage or electrostatic discharge can result in complete failure of the device.

UV-Radiation:

During operation these LEDs do emit **high intensity ultraviolet light**, which is hazardous to skin and eyes, and may cause cancer. Do avoid exposure to the emitted UV light. **Protective glasses are recommended**. It is further advised to attach a warning label on products/systems that do utilize UV-LEDs:





⚠ WARNING

UV LEDS

High intensity ultraviolet light
Eye and skin hazard - avoid exposure to eyes/skin
Do not look directly at light - use eye protection
Use warning labels on systems containing UV LEDs

Operation:

Do only operate UVTOP LEDs with a current source.

Running these LEDs from a voltage source will result in complete failure of the device.

Current of a LED is an exponential function of the voltage across it. Usage of current regulated drive circuits is mandatory

© All Rights Reserved

The above specifications are for reference purpose only and subjected to change without prior notice